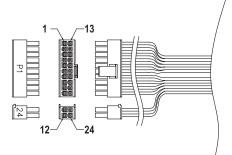
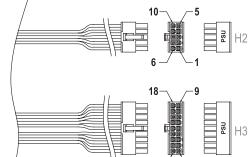


主板接口(20+4 PIN)



MB 20+4 PIN



10

	H1				
PIN	Rating	PIN	Rating	PIN	Rating
1	+3.3V	8	PW_OK	16	PS_ON
2	+3.3Vs	9	+5Vsb	17	COM
2	+3.3V	10	+12V	18	COM
3	COM	10	+12Vs	19	COM
4	+5V	11	+12V	20	NC
5	COM	12	+3.3V	21	+5V
~	+5V	13	+3.3V	22	+5V
6	+5Vs	14	-12V	23	+5V
7	COM	15	COM	24	COM

H2 N Ratir +3.3\

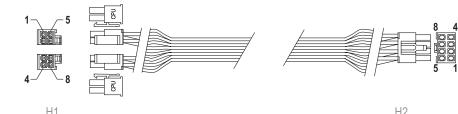
PIN	Rating
1	+3.3V
2	+3.3V
3	+3.3V
4	
5	COM
6	+3.3V
7	+12V
8	+12V
9	-12V
10	COM

	H3		
PIN	Rating	PIN	Rating
1	PS_ON	10	PW_OK
2	+3.3Vs	11	+5Vsb
3	+5Vs	12	COM
4	+12Vs	13	
5	+5Vs	14	+5V
6	+5V	15	+5V
7	+5V	16	COM
8	COM	17	COM
9	COM	18	COM

n-**Ç**\*

ts

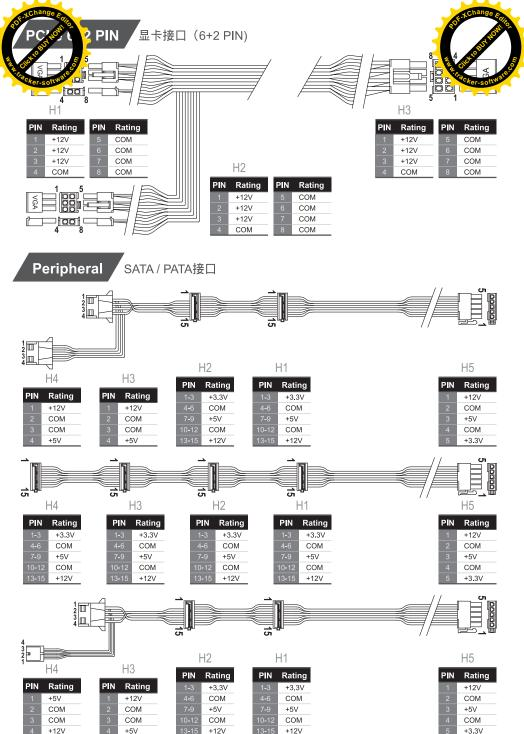




	ПΖ		
PIN	Rating	PIN	Rating
1	COM	5	+12V
2	COM	6	+12V
3	COM	7	+12V
4	COM	8	+12V

СРU

111				
	PIN	Rating	PIN	Rating
		COM	5	+12V
		COM	6	+12V
		COM	7	+12V
		COM	8	+12V



+12V

+12V

+3.3V